

Series 301 Convection Vacuum Gauge Controller

- Wide measuring range lets you monitor your vacuum system from 1 x 10⁻⁴ to 1,000 Torr with a single gauge
- Includes two setpoint relays, user-selectable analog output, and RS232 / RS485 serial communications
- Analog output is configurable as a non-linear S-curve, log-linear, or user-scalable linear voltage signal
- Space-saving 1/8-DIN panel mount housing easily adapts to instrument or rack-mount panel installations

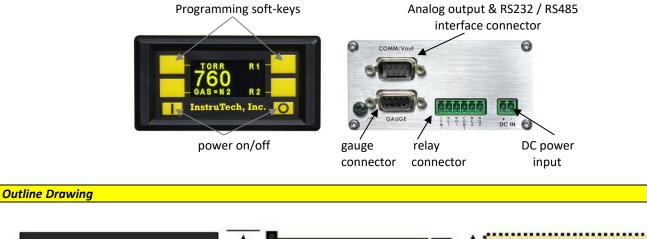


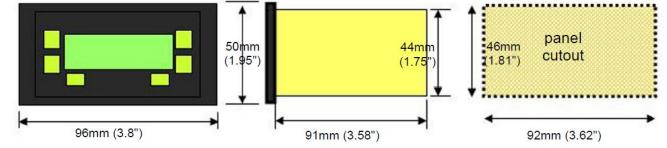
Description

The VGC301 vacuum gauge controller is a convenient and inexpensive power supply and readout instrument for a CVG101 *Worker Bee*[™] convection vacuum gauge sensor. The 1/8-DIN housing can be used as a bench top or a panel mount instrument. The VGC301 is powered by user supplied 12 to 28 Vdc, 2 W, or by InstruTech series PS301 optional power supplies. *Compatibility*: Signals and relay functions are the same as found on similar convection gauge controllers from other manufacturers. The VGC301 controller, CVG101 vacuum gauge sensor and cable can be directly interchanged with Granville-Phillips® 375 and 475 controllers, 275 Convectron® gauge and gauge cable (Remote interface, relay, and power connectors are different).

Specifications

measurement range	1×10^{-4} to 1,000 Torr / 1.3 x 10^{-4} to 1,333 mbar / 1.3 x 10^{-2} Pa to 133 kPa	
display	Bright OLED, 4 digits, user-selectable Torr, mbar, or Pa	
	(4 digits from 1100 Torr to 1000 Torr), (3 digits from 999 Torr to 10.0 mTorr),	
	(2 digits from 9.9 mTorr to 1.0 mTorr), (1 digit from 0.9 mTorr to 0.1 mTorr)	
display update rate	0.5 sec	
weight	9 oz. (250 g)	
operating temperature	0 to +40 °C	
storage temperature	-40 to +70 °C	
humidity	0 to 95% relative humidity, non-condensing	
analog output (user-selectable)	a) log-linear 0 to 7 Vdc or 1 to 8 Vdc, 1 V/decade, or b) linear 0 to 10 Vdc, or	
	c) non-linear S-curve 0.375 to 5.659 Vdc, or d) non-linear S-curve 0 to 9 Vdc	
serial communications	RS232 and 2 wire/4 wire RS485 - ASCII protocol	
housing	1/8-DIN panel-mount enclosure (aluminum extrusion)	
input power	12-28 Vdc, 2 W protected against power reversal and transient over-voltages	
setpoint relays	two single-pole double-throw relays (SPDT), 1 A at 30 Vdc resistive, or ac non-inductive	
connectors	gauge: 9-pin D-sub female (mating connector provided as part of the gauge cable)	
	analog output and serial communications interface: 9-pin D-sub male	
	relay outputs: 6-pin pluggable terminal block (mating connector included)	
	power: 2-pin pluggable terminal block (mating connector included)	
CE compliance	EMC Directive 2014/30/EU, EN55011, EN61000-6-2, EN61000-6-4, EN61326-1,	
	EN61010-1	
environmental	RoHS compliant	





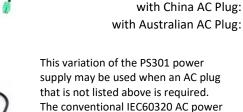
Ordering Information

VGC301 Controller (Power On/Off buttons enabled. Must Push On/Off buttons to turn controller on/off). VGC301A VGC301 Controller (Power On/Off buttons disabled. Controller turns on automatically when power is applied). VGC301B

Optional Power Supply for VGC301

Input: 100 - 240 Vac, 50-60 Hz Output: + 24 Vdc Cable Length: 6 ft. (2 m) (see PS301 data sheet for more details)





The conventional IEC60320 AC power entry receptacle allows use with any user supplied AC mains power cord set available worldwide.

with North American AC Plug:

with UK AC Plug:

with universal European AC Plug:

CB421-1-10F	10 ft. (3 m):
CB421-1-25F	25 ft. (8 m):
CB421-1-50F	50 ft. (15 m):
Consult Factory	over 50 ft. or custom lengths:

See CVG101 Worker Bee™ convection gauge data sheet



Vacuum Gauge Cable

VGC301 controller

For connecting the CVG101 *Worker Bee*[™] vacuum gauge sensor to the

InstruTech CVG101 Worker Bee™

Convection Vacuum Gauge Sensor

InstruTech® 1475 S. Fordham St.

Longmont, CO 80503 USA

Granville-Phillips® and Convectron® are registered trademarks of MKS Instruments, Andover, MA

Phone +1-303-651-0551 Fax +1- 303-678-1754 E-mail info@instrutechinc.com Web www.instrutechinc.com

Part Numbers

PS301-A

PS301-EU

PS301-UK

PS301-C

PS301-SP

PS301-UX